

ETA-Danmark A/S Göteborg Plads 1 DK-2150 Nordhavn Tel. +45 72 24 59 00 Internet www.etadanmark.dk Authorised and notified according to Article 29 of the Regulation (EU) No 305/2011 of the European Parliament and of the Council of 9 March 2011



European Technical Assessment ETA-20/1065 of 2021/05/10

I General Part

Technical Assessment Body issuing the ETA and designated according to Article 29 of the Regulation (EU) No 305/2011: ETA-Danmark A/S		
Trade name of the construction product:	fischer FiAM Intumescent Acoustic Mastic	
Product family to which the above construction product belongs:	Fire Stopping and Sealing Product:Linear Joint and Gap Seals	
Manufacturer:	fischerwerke GmbH & Co. KG Klaus-Fischer-Straße 1 72178 Waldachtal Germany	
Manufacturing plant:	fischerwerke GmbH & Co. KG	
This European Technical Assessment contains:	34 pages including 3 annexes which form an integral part of the document	
This European Technical Assessment is issued in accordance with Regulation (EU) No 305/2011, on the basis of:	EAD 350141-00-1106, Linear Joint and Gap Seals	
This version replaces:	The ETA with the same number issued on 2020-11-12	

Translations of this European Technical Assessment in other languages shall fully correspond to the original issued document and should be identified as such.

Communication of this European Technical Assessment, including transmission by electronic means, shall be in full [except the confidential Annex(es) referred to above]. However, partial reproduction may be made with the written consent of the issuing Technical Assessment Body. Any partial reproduction has to be identified as such.

I. SPECIFIC PARTS OF THE EUROPEAN TECHNICAL ASSESSMENT

1 <u>Technical description of the product</u>

- 1) fischer FiAM Intumescent Acoustic Mastic is an acrylic based sealant used to form linear gap seals where gaps are presented in wall and floor constructions and linear joint seals where wall and floor constructions abut.
- 2) fischer FiAM Intumescent Acoustic Mastic is supplied in liquid form contained within 310 ml & 380 ml cartridges, 600 ml foils or in 5, 10, 20 or 25 litre tubs. The sealant is gunned or trowelled into the aperture in or between the separating element/elements to a specified depth using various backing materials.
- 3) The applicant has submitted a written declaration that fischer FiAM Intumescent Acoustic Mastic does not contain substances which have to be classified as dangerous according to article 59 (1, 10) of the Regulation (EC) No 1907/2006 (REACH).

In addition to the specific clauses relating to dangerous substances contained in this European technical Assessment, there may be other requirements applicable to the products falling within its scope (e.g. transposed European legislation and national laws, regulations and administrative provisions). In order to meet the provisions of the Construction Products Regulation, these requirements need also to be complied with, when and where they apply.

4) The use category of fischer FiAM Intumescent Acoustic Mastic in relation to BWR 3 (Hygiene, health and environment) is IA2

2 <u>Specification of the intended uses of the product in accordance with the applicable European Assessment</u> <u>Document (Hereinafter EAD)</u>

Detailed information and data is given in Annex A.

- 1) The intended use of system fischer FiAM Intumescent Acoustic Mastic is to reinstate the fire resistance performance of gaps in and joints in and between flexible and rigid wall constructions, gaps in and joints between rigid floor constructions.
- 2) The specific elements of construction that the system fischer FiAM Intumescent Acoustic Mastic may be used to provide a gap or joint seal in, are as follows:

a.	Flexible walls:	The wall must have a minimum thickness of 75 mm and comprise steel studs or timber studs lined on both faces with minimum 1 layer of 12.5 mm thick boards.
b.	Rigid walls:	The wall must have a minimum thickness of 75 mm and comprise
		concrete, aerated concrete or masonry with a minimum density of 650 kg/m ³ .
c.	Rigid floors:	The floor must have a minimum thickness of 150 mm and comprise aerated concrete or concrete with a minimum density of 650 kg/m ³ .

The supporting construction must be classified in accordance with EN 13501-2 for the required fire resistance period.

- 3) The System fischer FiAM Intumescent Acoustic Mastic may be used to provide a linear joint or gap seal with specific supporting constructions and substrates (for details see Annex A).
- 4) The maximum permitted joint/gap width for system fischer FiAM Intumescent Acoustic Mastic is 60 mm.
- 5) The maximum movement capability of system fischer FiAM Intumescent Acoustic Mastic is \leq 7.5% depending on the application and installation (for details see Annex A).
- 6) The provisions made in this European Technical Assessment are based on an assumed working life of the fischer FiAM Intumescent Acoustic Mastic of 25 years, provided that the conditions laid down in the product datasheet for the packaging/transport/ storage/installation/use/repair are met. The indications given on the working life cannot be interpreted as a guarantee given by the producer or the Technical Assessment Body, but are to be regarded only as a means for choosing the right products in relation to the expected economically reasonable working life of the works.
- 7) Type X: Intended for use in conditions exposed to weathering and all lower classes.

3 Performance of the product and references to the methods used for its assessment

Product-type: Intumescent sheet	Intended use: Penetration Seal			
Essential characteristic	Product performance			
BWR 2 Safe	ety in case of fire			
Reaction to fire	No performance assessed			
Resistance to fire	Annex A			
BWR 3 Hygiene, h	ealth and environment			
Content, emission and/or release of dangerous substances	Use categories: IA2 Declaration of manufacturer			
Air permeability (material property)	Annex B			
Water permeability (material property)	No performance assessed			
BWR 4	Safety in use			
Mechanical resistance and stability	No performance assessed			
Resistance to impact/movement	No performance assessed			
Adhesion	7.5P			
Durability	Туре Х			
Movement capacity	Annex A			
Cycling of perimeter seals for curtain walls	No performance assessed			
Compression set	No performance assessed			
Linear expansion on setting	No performance assessed			
BWR 5 Protection against noise				
Airborne sound insulation	Annex C			
BWR 6 Energy ecor	nomy and heat retention			
Thermal properties	No performance assessed			
Water vapour permeability	No performance assessed			

4 ASSESSMENT AND VERIFICATION OF CONSTANCY OF PERFORMANCE (HEREINAFTER AVCP) SYSTEM APPLIED, WITH REFERENCE TO ITS LEGAL BASE

According to the decision 1999/454/EC – Commission Decision of date 22nd June 1999 on the procedure for attesting the conformity of construction products pursuant to Article 20(2) of Council Directive 89/106/EEC as regards fire stopping, fire sealing and fire protective products, published in the Official Journal of the European Union (OJEU) L178/52 of 14/07/1999, (see https://eur-lex.europa.eu/oj/direct-access.html) of the European Commission¹, as amended, the system(s) of assessment and verification of constancy of performance (see Annex V to Regulation (EU) No 305/2011) given in the following table(s) applies (apply).

Product(s)	Intended use(s)	Level(s) or class(es)	System(s)
Fire stopping and Fire Sealing Products	For fire compartmentation and/or fire protection or fire performance	Any	1

5 <u>Technical details necessary for the implementation of the AVCP system, as provided for in the applicable</u> <u>EAD</u>

Technical details necessary for the implementation of the AVCP system are laid down in the control plan deposited at ETA-Danmark A/S prior to CE marking

Issued in Copenhagen on 2021-05-10 by Thomas Bruun

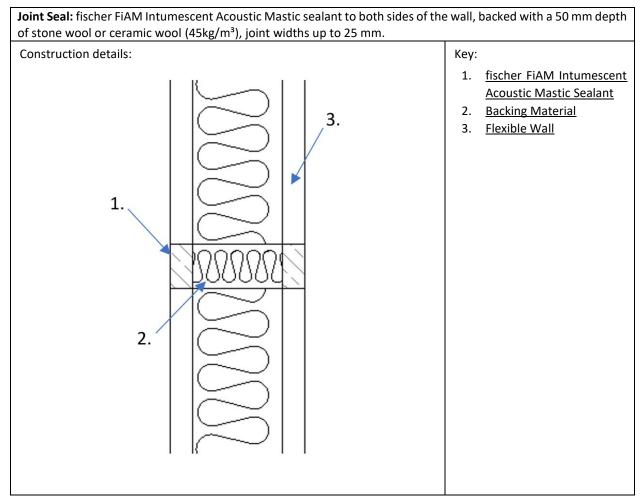
Managing Director, ETA-Danmark

¹ Official Journal of the European Communities L178/52 of 14/7/1999

ANNEX A – Resistance to Fire Classification – fischer FiAM Intumescent Acoustic Mastic

A.1 Flexible and rigid wall constructions with wall thickness of minimum 75 mm

A.1.1 Double sided linear joint seal

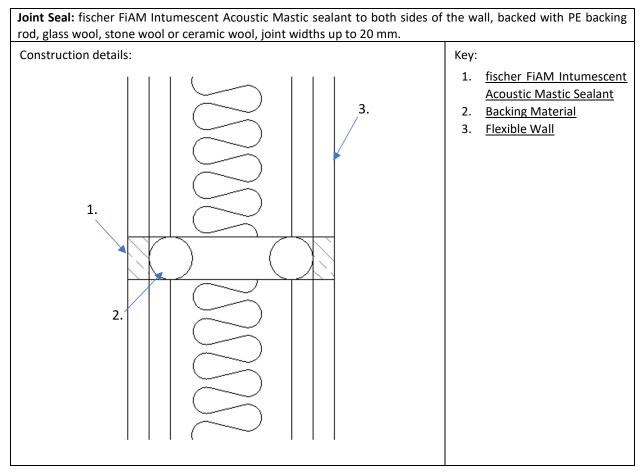


A.1.1.1

Substrate	Depth (mm)	Backing Material	Classification
Flexible / flexible		Stone wool or ceramic wool (50mm	E 60 – V – X – F – W 00 to W 25
Masonry / masonry	12.5	45kg/m³)	EI 45 – V – X – F – W 00 to W 25

A.2 Flexible and rigid wall constructions with wall thickness of minimum 120 mm

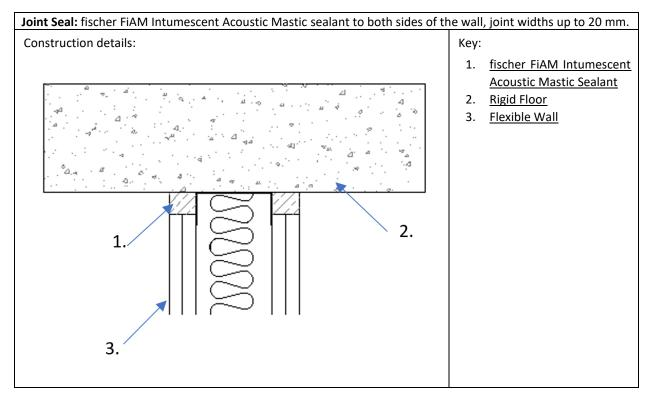
A.2.1 Double sided linear joint seal



A.2.1.1

Substrate	Depth (mm)	Backing Material	Classification
Flexible / flexible	12.5	PE backing rod, glass wool, stone	EI 120 – V – X – F – W 00 to W 20
Masonry / masonry	12.5	wool or ceramic wool	EI 120 - V - X - F - W 00 to W 20

A.2.2 Double sided head of wall joint seal

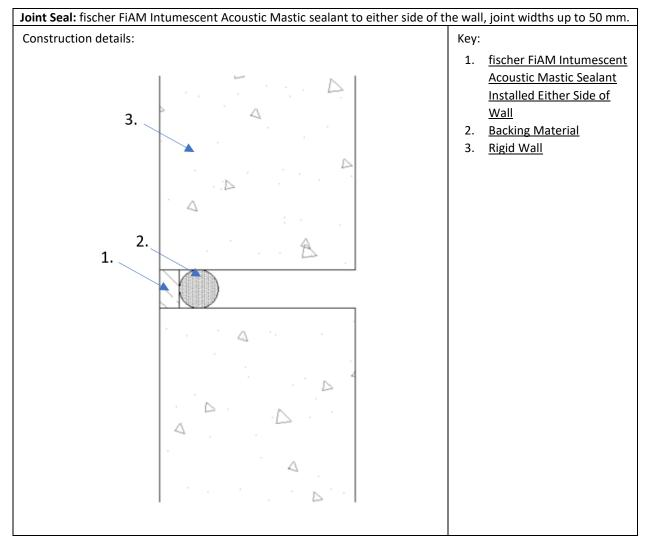


A.2.2.1

Substrate	Depth (mm)	Backing Material	Classification
Flexible / concrete	25		
Masonry / concrete	25	Steel head track	El 120 – T – X – F – W 00 to W 20

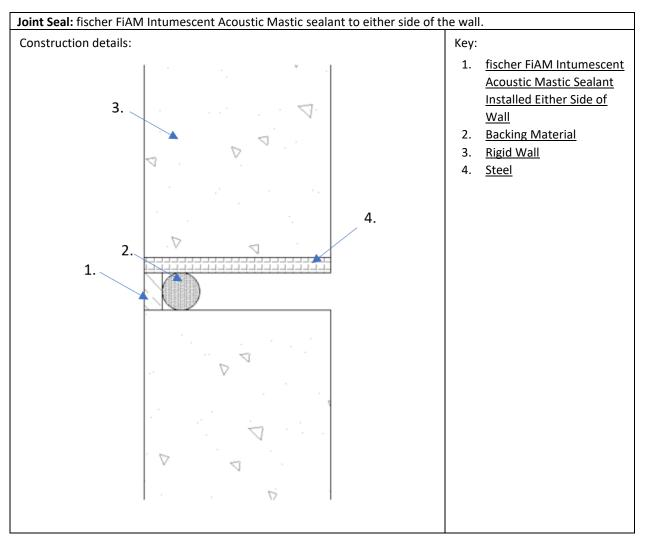
A.3 Rigid wall constructions with wall thickness of minimum 100 mm

A.3.1 Single sides linear joint seal



A.3.1.1

Substrate	Depth (mm)	Backing Material	Classification
	25	DE basking red class week stone	E 120 – V – X – F – W 00 to W 50 El 60 – V – X – F – W 00 to W 50
Concrete / masonry	2:1 ratio (width:depth) & Min. 10	PE backing rod, glass wool, stone - wool or ceramic wool	E 120 – V – X – F – W 00 to W 50 El 45 – V – X – F – W 00 to W 50

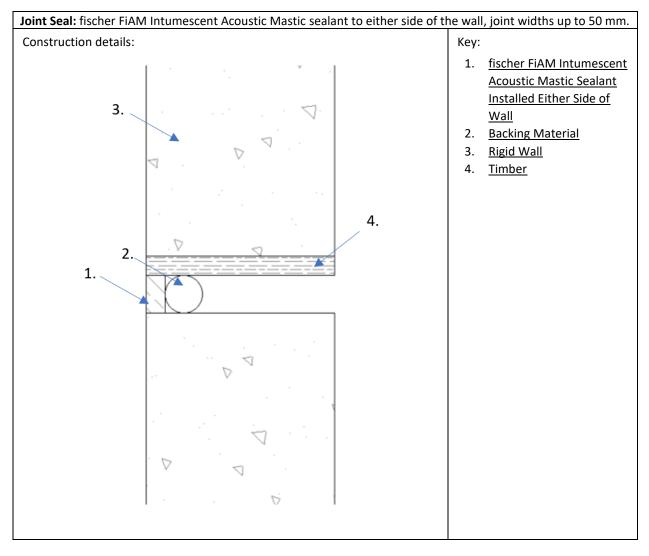


A.3.2 Single sided linear joint seal with steel faced wall

A.3.2.1

Substrate	Depth (mm)	Backing Material	Classification
Concrete er	10	DE basking rad class wool stone	E 120 – V – X – F – W 00 to W 20 El 20 – V – X – F – W 00 to W 20
Concrete or masonry / steel	2:1 ratio (width:depth) & Min. 10	PE backing rod, glass wool, stone wool or ceramic wool	E 45 – V – X – F – W 00 to W 50 El 20 – V – X – F – W 00 to W 50



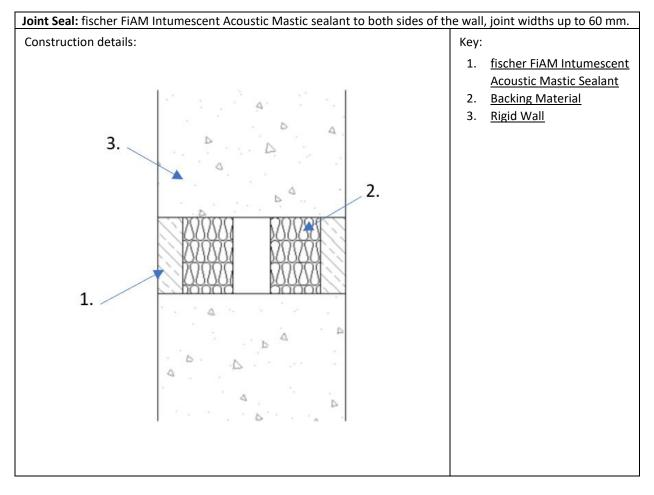


A.3.3.1

Substrate	Depth (mm)	Backing Material	Classification
Concrete or	2:1 ratio (width:depth) & Min. 10	PE backing rod, glass wool, stone	E 30 – V – X – F – W 00 to W 50 El 20 – V – X – F – W 00 to W 50
masonry / timber	25	wool or ceramic wool	EI 45 – V – X – F – W 00 to W 50

A.4 Rigid wall constructions with wall thickness of minimum 150 mm

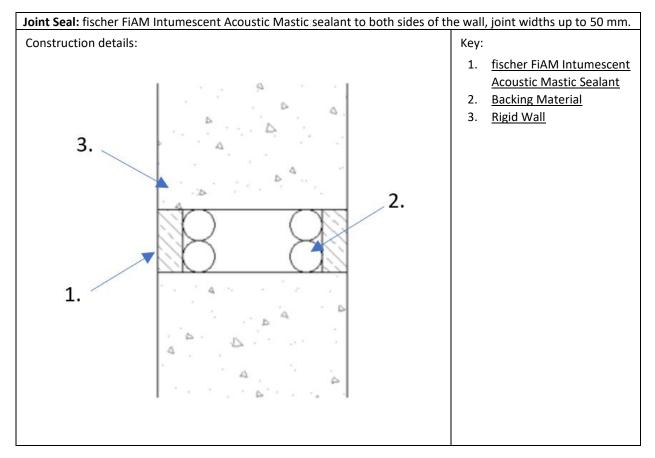
A.4.1 Double sided linear joint seal



A.4.1.1

Substrate	Depth (mm)	Backing Material	Classification
Concrete / masonry	30	Stone wool or ceramic wool (≥40mm ≥45kg/m³)	El 240 – V – X – F – W 00 to W 60

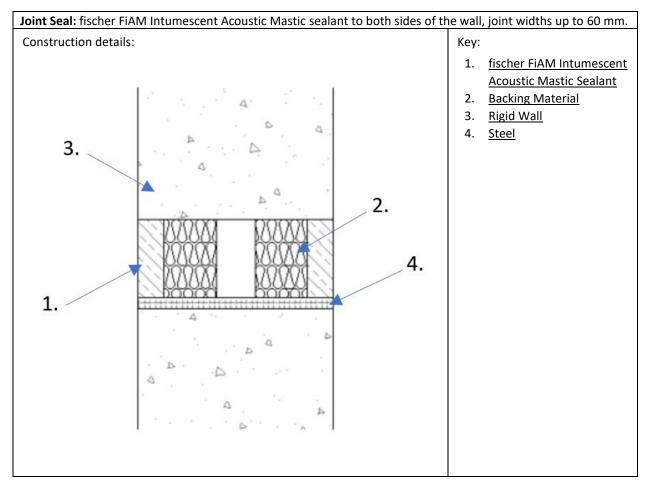
A.4.2 Double sided linear joint seal



A.4.2.1

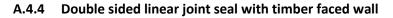
Substrate	Depth (mm)	Backing Material	Classification
Concrete / masonry	25	PE backing rod, glass wool, stone wool or ceramic wool	EI 240 – V – X – F – W 00 to W 50

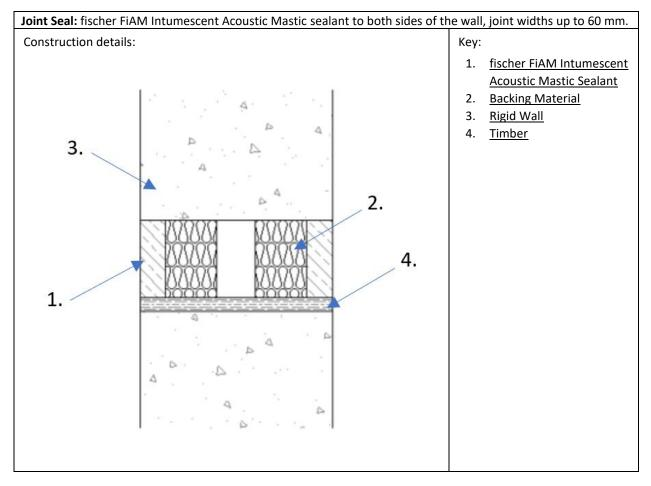




A.4.3.1

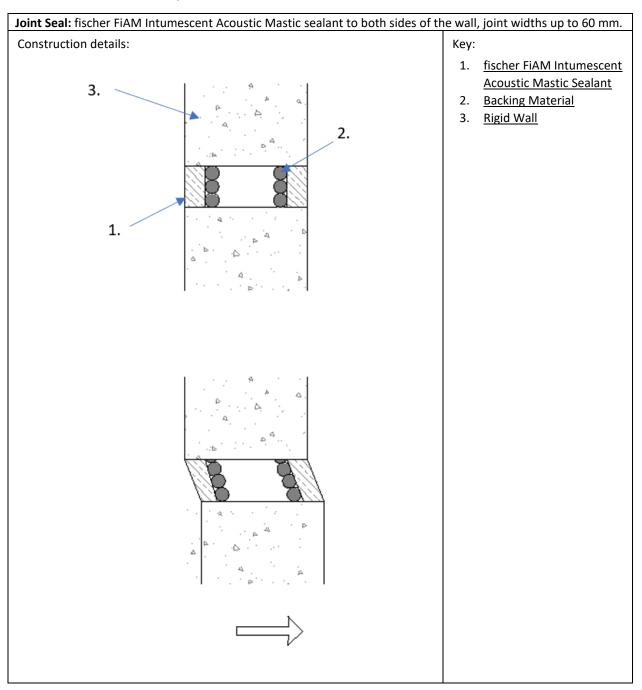
Substrate	Depth (mm)	Backing Material	Classification
Concrete or	30	Stone wool or ceramic wool	E 240 – V – X – F – W 00 to W 60
masonry / steel		(≥40mm ≥45kg/m³)	El 60 – V – X – F – W 00 to W 60





A.4.4.1

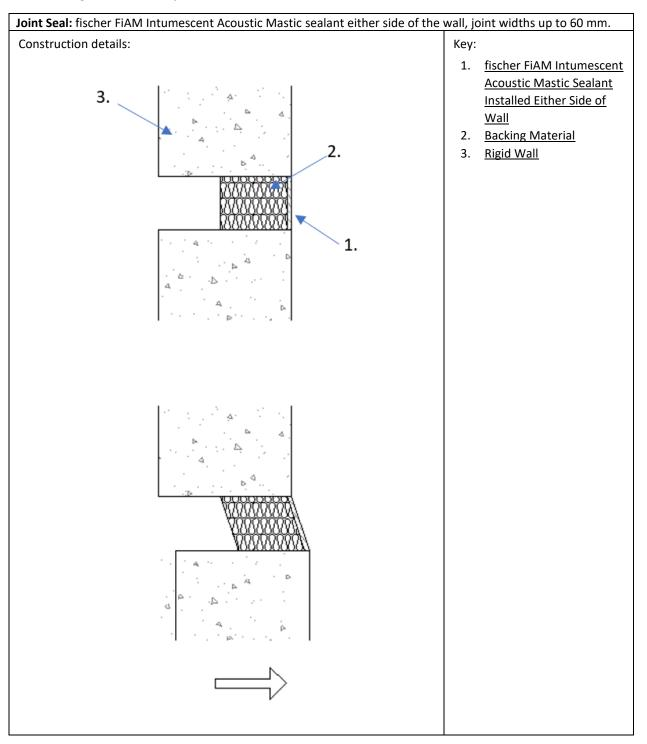
Substrate	Depth (mm)	Backing Material	Classification
Concrete or masonry / timber	30	Stone wool or ceramic wool (≥40mm ≥45kg/m³)	El 60 – V – X – F – W 00 to W 60



A.4.5 Double sided linear joint seal with movement

A.4.5.1

Substrate	Depth (mm)	Backing Material	Classification
Concrete / masonry	20	PE backing rod, glass wool, stone wool or ceramic wool	E 240 – V – M 25 – F – W 00 to W 60 EI 120 – V – M 25 – F – W 00 to W 60



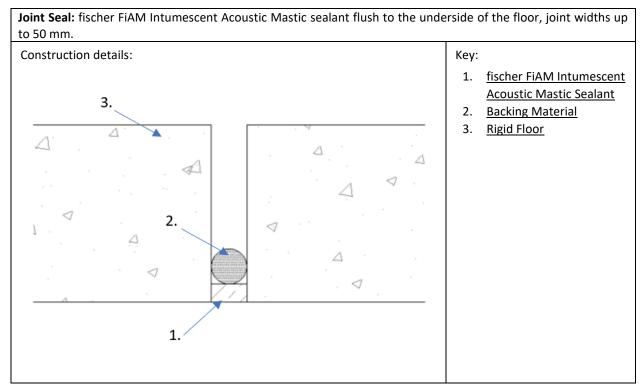
A.4.6 Single sided linear joint seal with movement

A.4.6.1

Substrate	Depth (mm)	Backing Material	Classification
Concrete / masonry	5	Stone wool or ceramic wool (≥75mm ≥60kg/m³, compressed to 60%)	E 240 – V – M 25 – F – W 00 to W 60 El 120 – V – M 25 – F – W 00 to W 60

A.5 Rigid floor constructions with floor depth of minimum 150 mm

A.5.1 Single sided linear joint seal in floor from underside

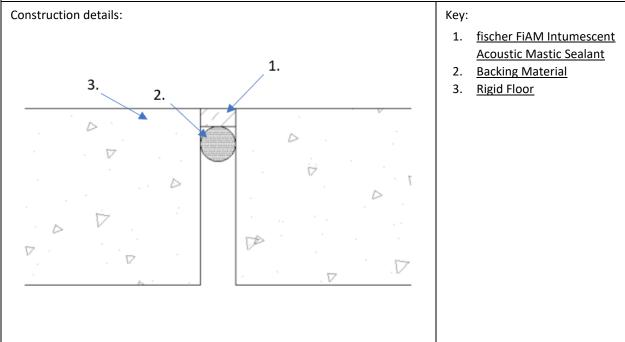


A.5.1.1

Substrate	Depth (mm)	Backing Material	Classification
	25		E 240 – H – X – F – W 00 to W 50 EI 90 – H – X – F – W 00 to W 50
Concrete / masonry	2:1 ratio (width:depth) & Min. 10	PE backing rod, glass wool, stone wool or ceramic wool	E 240 – H – X – F – W 00 to W 50 El 45 – H – X – F – W 00 to W 50

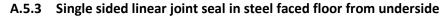


Joint Seal: fischer FiAM Intumescent Acoustic Mastic sealant flush to the top side of the floor, joint widths up to 50 mm.

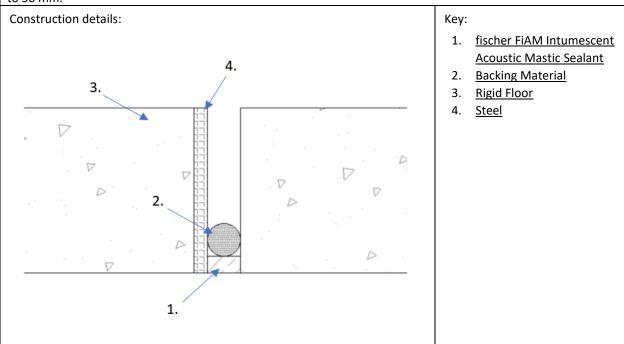


A.5.2.1

Substrate	Depth (mm)	Backing Material	Classification
	25		E 240 – H – X – F – W 00 to W 50 EI 90 – H – X – F – W 00 to W 50
Concrete / masonry	2:1 ratio (width:depth) & Min. 10	PE backing rod, glass wool, stone wool or ceramic wool	E 240 – H – X – F – W 00 to W 50 El 45 – H – X – F – W 00 to W 50



Joint Seal: fischer FiAM Intumescent Acoustic Mastic sealant flush to the underside of the floor, joint widths up to 50 mm.

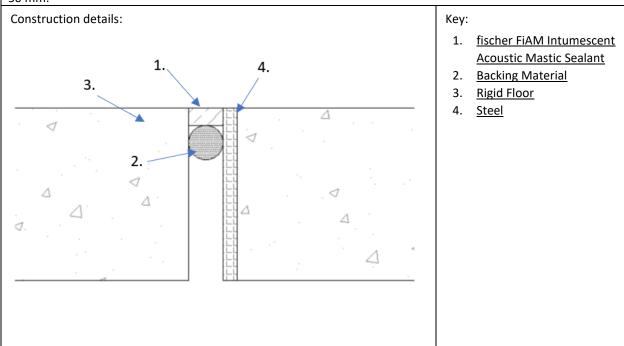


A.5.3.1

Substrate	Depth (mm)	Backing Material	Classification
Concrete or	25	DE basking rad class wool stops	E 240 – H – X – F – W 00 to W 50 El 90 – H – X – F – W 00 to W 50
Concrete or masonry / steel	2:1 ratio (width:depth) & Min. 10	PE backing rod, glass wool, stone wool or ceramic wool	E 120 – H – X – F – W 00 to W 50 El 30 – H – X – F – W 00 to W 50



Joint Seal: fischer FiAM Intumescent Acoustic Mastic sealant flush to the top side of the floor, joint widths up to 50 mm.

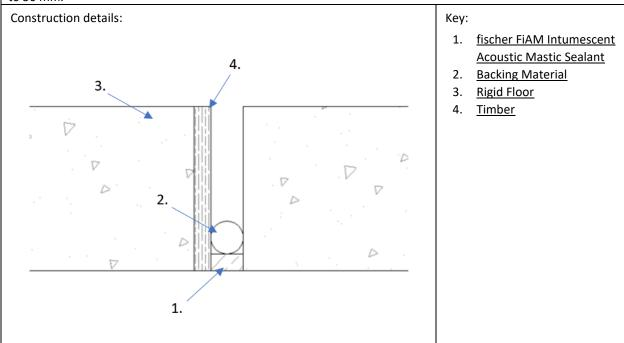


A.5.4.1

Substrate	Depth (mm)	Backing Material	Classification
Committee	25		E 240 – H – X – F – W 00 to W 50 EI 90 – H – X – F – W 00 to W 50
Concrete or masonry / steel	2:1 ratio (width:depth) & Min. 10	PE backing rod, glass wool, stone wool or ceramic wool	E 120 – H – X – F – W 00 to W 50 El 30 – H – X – F – W 00 to W 50

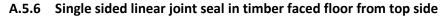


Joint Seal: fischer FiAM Intumescent Acoustic Mastic sealant flush to the underside of the floor, joint widths up to 50 mm.

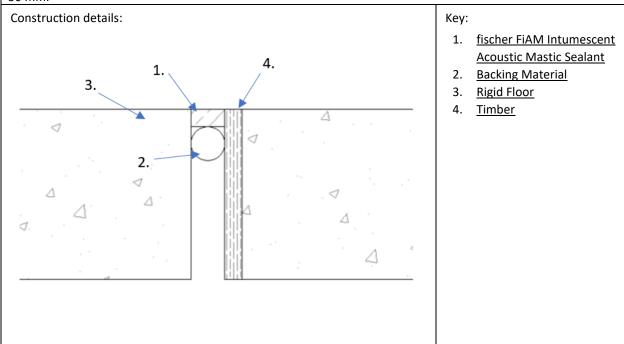


A.5.5.1

Substrate	Depth (mm)	Backing Material	Classification
	25		EI 45 – H – X – F – W 00 to W 50
Concrete or masonry / timber	2:1 ratio (width:depth) & Min. 10	PE backing rod, glass wool, stone wool or ceramic wool	EI 30 – H – X – F – W 00 to W 50

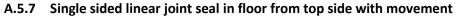


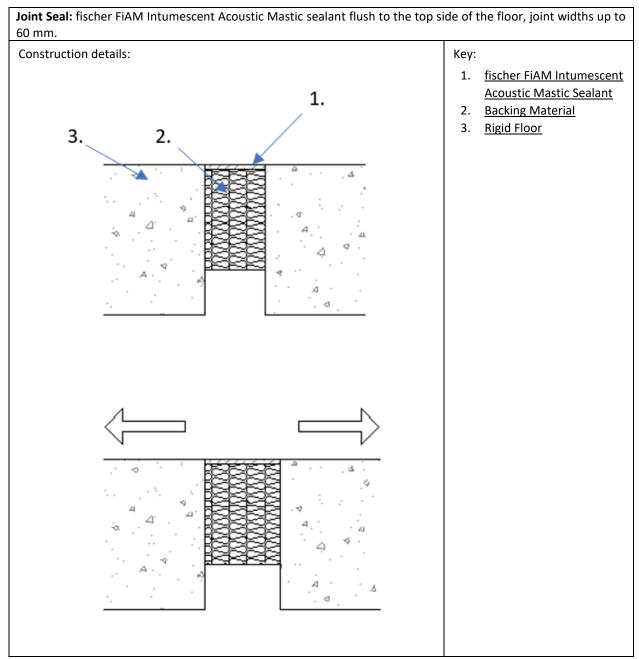
Joint Seal: fischer FiAM Intumescent Acoustic Mastic sealant flush to the top side of the floor, joint widths up to 50 mm.



A.5.6.1

Substrate	Depth (mm)	Backing Material	Classification
	25		EI 45 – H – X – F – W 00 to W 50
Concrete or masonry / timber	2:1 ratio (width:depth) & Min. 10	PE backing rod, glass wool, stone wool or ceramic wool	EI 30 – H – X – F – W 00 to W 50

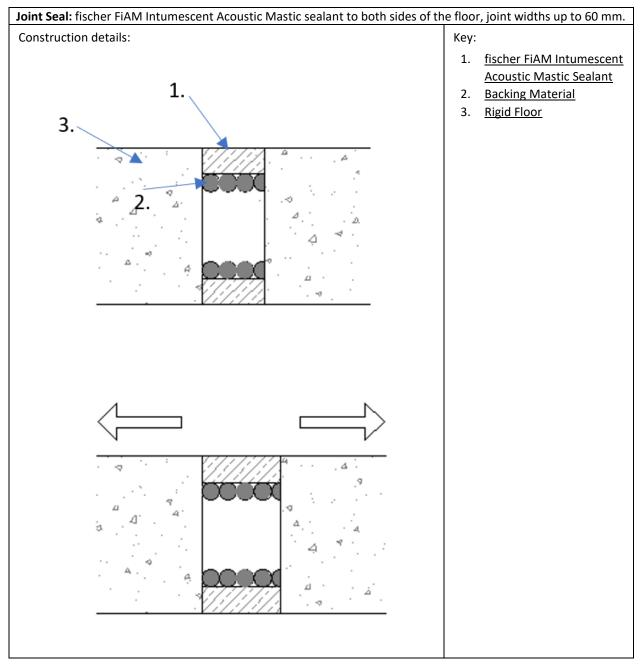




A.5.7.1

Substrate	Depth (mm)	Backing Material	Classification
Concrete / masonry	5	Stone wool or ceramic wool (≥100mm ≥60kg/m³, compressed to 60%)	El 240 – H – M 25 – F – W 00 to W 60



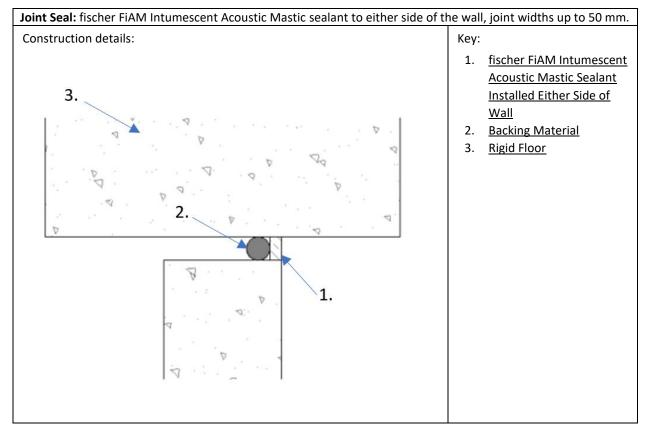


A.5.8.1

Substrate	Depth (mm)	Backing Material	Classification
Concrete / masonry	20	PE backing rod, glass wool, stone wool or ceramic wool	E 240 – H – M 17 – F – W 00 to W 60 El 60 – H – M 17 – F – W 00 to W 60

A.6 Head of wall with thickness of minimum 150 mm

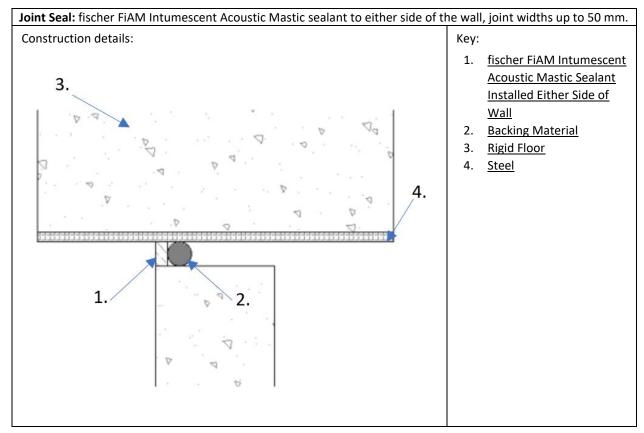
A.6.1 Single sided head of wall joint in floor



A.6.1.1

Substrate	Depth (mm)	Backing Material	Classification
25	DE basking rad, slage weak store	E 240 – T – X – F – W 00 to W 50 EI 90 – T – X – F – W 00 to W 50	
Concrete / masonry	2:1 ratio (width:depth) & Min. 10	PE backing rod, glass wool, stone wool or ceramic wool	E 240 – T – X – F – W 00 to W 50 EI 45 – T – X – F – W 00 to W 50


A.6.2 Single sided head of wall joint with steel face



A.6.2.1

Substrate	Depth (mm)	Backing Material	Classification
Concrete or	25	PE backing rod, glass wool, stone wool or ceramic wool	E 240 – T – X – F – W 00 to W 50 EI 90 – T – X – F – W 00 to W 50
Concrete or masonry / steel	2:1 ratio (width:depth) & Min. 10		E 240 – T – X – F – W 00 to W 50 EI 30 – T – X – F – W 00 to W 50

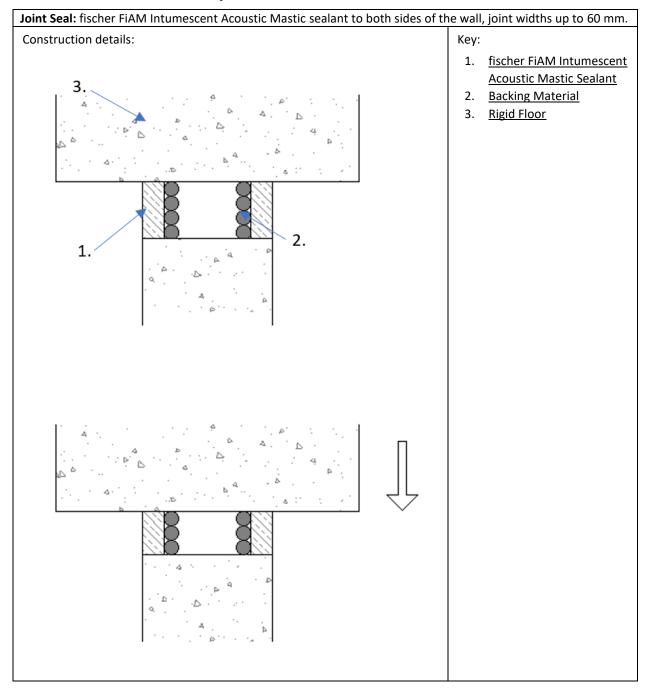
A.6.3 Single sided head of wall joint with timber face



A.6.3.1

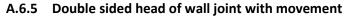
Substrate	Depth (mm)	Backing Material	Classification
	25		EI 45 – T – X – F – W 00 to W 50
Concrete or masonry / timber	2:1 ratio (width:depth) & Min. 10	PE backing rod, glass wool, stone wool or ceramic wool	El 30 – T – X – F – W 00 to W 50

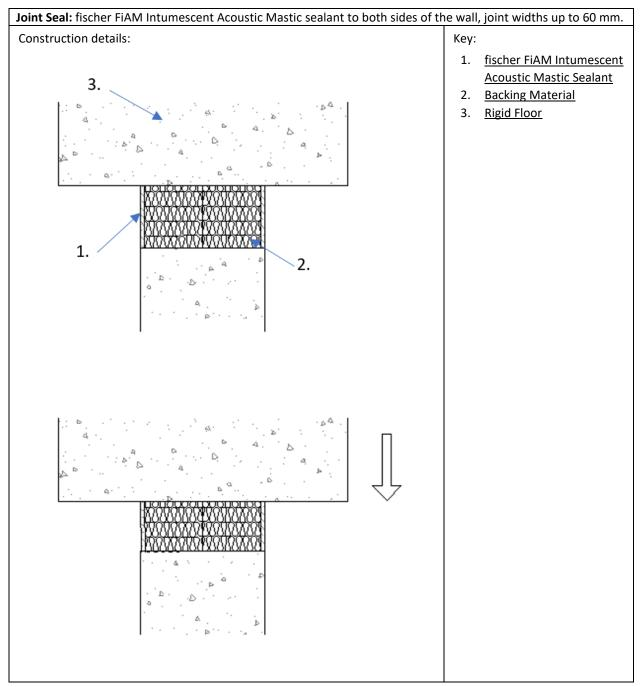
A.6.4 Double sided head of wall joint with movement



A.6.4.1

Substrate	Depth (mm)	Backing Material	Classification
Concrete / masonry	20	PE backing rod, glass wool, stone wool or ceramic wool	E 240 – T – M 17 – F – W 00 to W 60 El 60 – T – M 17 – F – W 00 to W 60





A.6.5.1

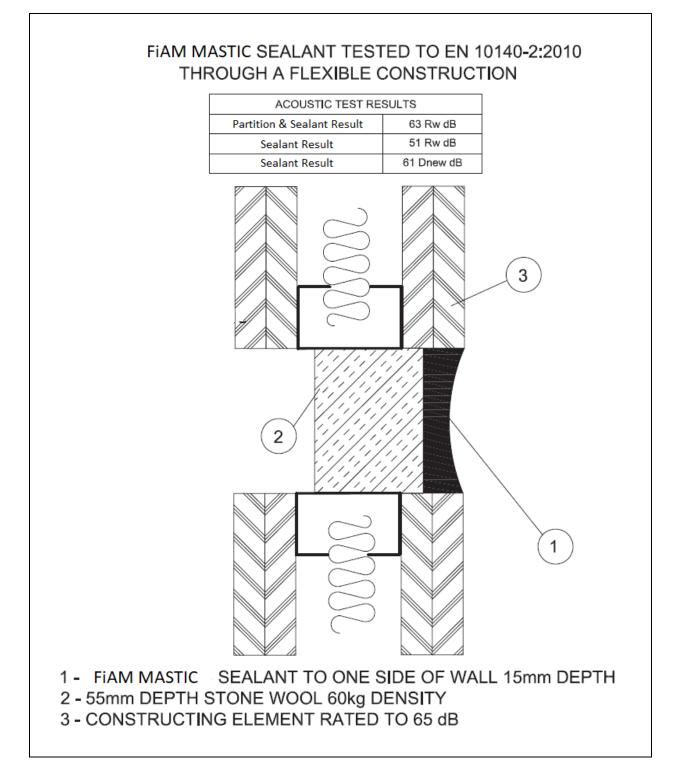
Substrate	Depth (mm)	Backing Material	Classification
Concrete / masonry	5	Stone wool or ceramic wool (≥70mm (x2) ≥60kg/m³, compressed to 60%)	El 240 – T – M 25 – F – W 00 to W 60

ANNEX B – Air Permeability - fischer FiAM Intumescent Acoustic Mastic

Product tested	25 mm thick x 30 mm wide fischer FiAM Intumescent Acoustic Mastic intumescent sealant			
Su	mmary of testing procedu	Result		
	Pressure (Pa)	Leakage (m ³ /h)	Leakage (m ³ /m ² /h)	
	50	0.0	0.0	
	100	0.0	0.0	
	150	0.1	2.8	
Results under negative	200	0.1	2.8	
chamber pressure	250	0.1	2.8	
	300	0.0	0.0	
	450	0.1	2.8	
	600	0.1	2.8	
	50	0.0	0.0	
	100	0.0	0.0	
	150	0.0	0.0	
Results under positive	200	0.0	0.0	
chamber pressure	250	0.0	0.0	
	300	0.0	0.0	
	450	0.1	2.8	
	600	0.1	2.8	

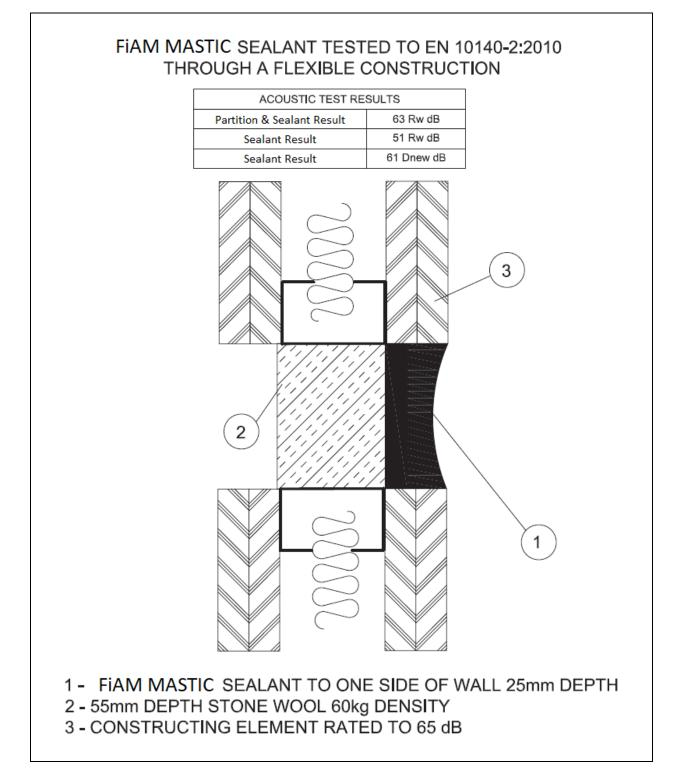
ANNEX C – Airborne Sound Insulation - fischer FiAM Intumescent Acoustic Mastic

C.1 fischer FiAM Intumescent Acoustic Mastic sealant at 15 mm deep in the following configuration



BWR 5 Protection against noise		
Assessment method	Essential characteristic	Product performance
EN 10140-1,2,4,5/ EN ISO 717-1	Airborne sound insulation	Rw (C;Ctr)= 63(-1;-7)

C.2 fischer FiAM Intumescent Acoustic Mastic sealant at 25 mm deep in the following configuration



	BWR 5 Protection against noise	
Assessment method	Essential characteristic	Product performance
EN 10140-1,2,4,5/ EN ISO 717-1	Airborne sound insulation	Rw (C;Ctr)= 63(-1;-7)